# Zanidatamab (ZW25) in HER2-positive Biliary Tract Cancer (BTC): Results From a Phase 1 Study

Funda Meric-Bernstam, MD<sup>1</sup>; Diana Hanna, MD<sup>2</sup>; Anthony El-Khoueiry, MD<sup>2</sup>; Yoon Koo Kang, MD, PhD<sup>3</sup>; Do Youn Oh, MD, PhD<sup>4</sup>; Jose Chaves, MD<sup>5</sup>; Sun Young Rha, MD, PhD<sup>6</sup>; Erika Hamilton, MD<sup>7</sup>; Shubham Pant, MD<sup>1</sup>; Milind Javle, MD<sup>1</sup>; Kanwal Raghav, MD<sup>1</sup>; Allison Fortenberry<sup>8</sup>; Todd Gray, MSPH<sup>8</sup>; Joseph Woolery, PharmD, BCOP<sup>8</sup>; Keun-Wook Lee, MD, PhD<sup>9</sup>.

(Corresponding author: fmeric@mdanderson.org)

1. The University of Texas MD Anderson Cancer Center, Houston, TX, US; 2. USC Norris Comprehensive Cancer Center, Los Angeles, CA, US; 3. Asan Medical Center, Seoul, Korea; 7. Sarah Cannon Research Institute and Tennessee Oncology, Nashville, TN, US; 8. Zymeworks Inc., Vancouver, Earth Cancer Center, Seoul, Korea; 7. Sarah Cannon Research Institute and Tennessee Oncology, Nashville, TN, US; 8. Zymeworks Inc., Vancouver, Earth Cannon Research Institute and Tennessee Oncology, Nashville, TN, US; 8. Zymeworks Inc., Vancouver, Earth Cannon Research Institute and Tennessee Oncology, Nashville, TN, US; 8. Zymeworks Inc., Vancouver, Earth Cannon Research Institute and Tennessee Oncology, Nashville, TN, US; 8. Zymeworks Inc., Vancouver, Earth Cannon Research Institute and Tennessee Oncology, Nashville, TN, US; 8. Zymeworks Inc., Vancouver, Earth Cannon Research Institute and Tennessee Oncology, Nashville, TN, US; 8. Zymeworks Inc., Vancouver, Earth Cannon Research Institute and Tennessee Oncology, Nashville, TN, US; 8. Zymeworks Inc., Vancouver, Earth Cannon Research Institute and Tennessee Oncology, Nashville, TN, US; 8. Zymeworks Inc., Vancouver, Earth Cannon Research Institute and Tennessee Oncology, Nashville, TN, US; 8. Zymeworks Inc., Vancouver, Earth Cannon Research Institute and Tennessee Oncology, Nashville, TN, US; 8. Zymeworks Inc., Vancouver, Earth Cannon Research Institute and Tennessee Oncology, Nashville, TN, US; 8. Zymeworks Inc., Vancouver, Earth Cannon Research Institute and Tennessee Oncology, Nashville, TN, US; 8. Zymeworks Inc., Vancouver, Earth Cannon Research Institute and Tennessee Oncology, Nashville, TN, US; 8. Zymeworks Inc., Vancouver, Earth Cannon Research Institute and Tennessee Oncology, Nashville, TN, US; 8. Zymeworks Inc., Vancouver, Earth Cannon Research Institute and Tennessee Oncology, Nashville, TN, US; 8. Zymeworks Inc., Vancouver, Earth Cannon Research Institute and Tennessee Oncology, Nashville, TN, US; 8. Zymeworks Inc., Vancouver, Earth Cannon Research Institute and Tennessee O

Canada; 9. Seoul National University College of Medicine, Seoul National University Bundang Hospital, Seongnam, Korea

# Background

- Biliary tract cancers (BTC), including cholangiocarcinoma (CC) and gallbladder cancer, are aggressive, rare tumors
- Patients with unresectable, locally advanced or metastatic BTCs have a poor prognosis and treatment options are limited after first line treatment<sup>1</sup>
- Second line chemotherapy yields objective response rates (ORR) of < 10% and the median overall survival of these patients is ~6 months<sup>2</sup>
- Approximately 19% of gallbladder cancers, 17% of extrahepatic CC and 5% of intrahepatic CC overexpress human epidermal growth factor receptor 2 (HER2)<sup>3</sup>
- Zanidatamab (ZW25) is a novel HER2-targeted, bispecific antibody that simultaneously binds two distinct sites on HER2: the ECD4 (same target as that of trastuzumab) and the ECD2 (same target as that of pertuzumab)
- Unique binding of zanidatamab to HER2 results in multiple mechanism of action, including: improved binding, clustering, and receptor internalization and downregulation, inhibition of ligand-dependent and -independent proliferation, and potent activation of antibody-dependent cellular cytotoxicity

# Methods

ZW25-101 (NCT02892123) is a first-in-human, 3-part, Phase 1 study (**Figure 1**) that evaluates zanidatamab in HER2-expressing cancers, including BTCs.

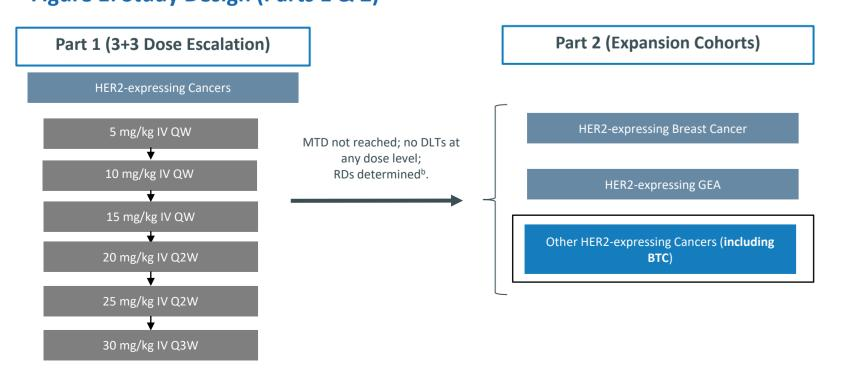
## Objectives

- Determine maximum tolerated dose (MTD) and recommended dose (RD) of zanidatamab
- Characterize safety and tolerability of zanidatamab
- Evaluate potential anti-tumor effects of zanidatamab

# Key Eligibility Criteria

- Advanced HER2-expressing cancer with progression after standard of care therapy
- BTC patients were required to be HER2 immunohistochemistry (IHC) 3+ or IHC2+/ fluorescence in situ hybridization (FISH)+ per central assessment
- Measurable disease per the Response Evaluation Criteria in Solid Tumors (RECIST) 1.14
- Eastern Cooperative Oncology Group (ECOG) performance status (PS) of 0 or 1

### Figure 1: Study Design (Parts 1 & 2)<sup>a</sup>



GEA=gastroesophageal adenocarcinoma; IV=intravenous; QW=weekly; Q2W=every 2 weeks; Q3W=every 3 weeks.
a, in Part 3 (not shown), patients with HER2-expressing breast cancers or GEAs were treated with zanidatamab + select chemotherapy; b, see Results.

# Results

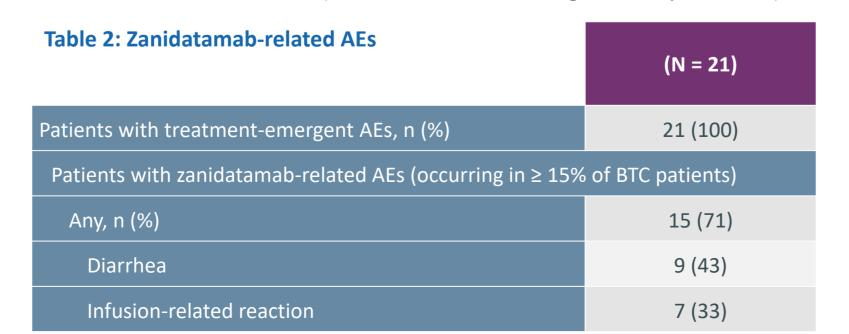
- Part 1:
- RD for zanidatamab monotherapy was determined to be 10 mg/kg QW and 20 mg/kg Q2W
- Part 2: 21 patients with BTC were treated in Part 2 of the study at the RD of 20 mg/kg Q2W
- BTC patient characteristics are presented in Table 1

Table 1: Patient Characteristics	(N = 21)			
	(14 – 21)			
Median age (range), years	63 (42–78)			
Sex: Female, n (%)	14 (67)			
Race, n (%)				
Asian	14 (67)			
White	5 (24)			
Black or African American	1 (5)			
Unknown	1 (5)			
Diagnosis, n (%)				
Gallbladder	12 (57)			
Intrahepatic cholangiocarcinoma	5 (24)			
Extrahepatic cholangiocarcinoma	4 (19)			
Median prior systemic therapies (range)	2 (1–8)			
Patients with prior HER2-targeted therapy, n (%)	5 (24)			
ECOG PS, n (%)				
0	2 (10)			
1	19 (90)			
Data extracted on: Nov 16, 2020 (data are from an unlocked database and subject to change).				

#### Safety

Zanidatamab was well-tolerated in patients with BTCs with no patient experiencing a Grade 3 or higher zanidatamab-related AE (**Table 2**).

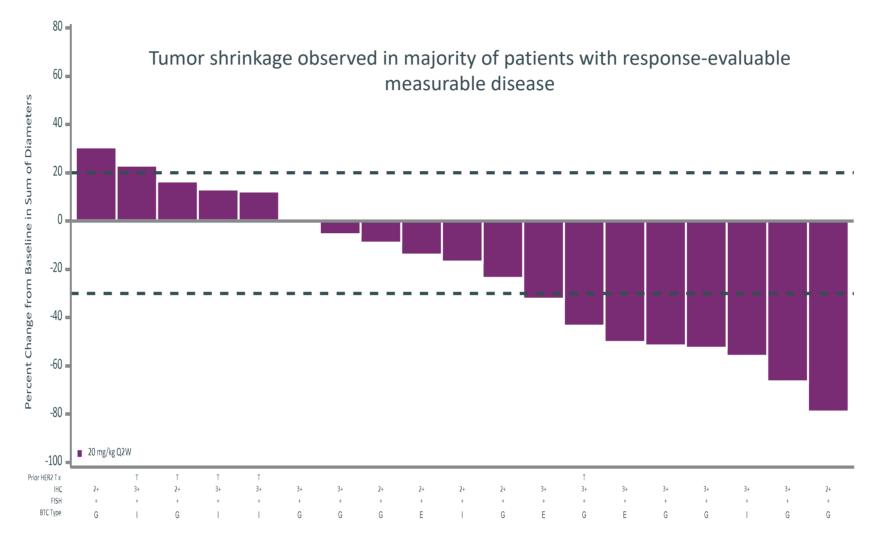
- A single zanidatamab-related serious AE (Grade 2 fatigue) was reported in one
  patient. The patient was hospitalized, treated with IV fluids, and recovered within a
  day.
- Two deaths were reported during the study one due to progressive disease and one due to an unrelated AE (cardiac arrest in the setting of bowel perforation)



#### Efficacy

Twenty (95%) patients were response-evaluable

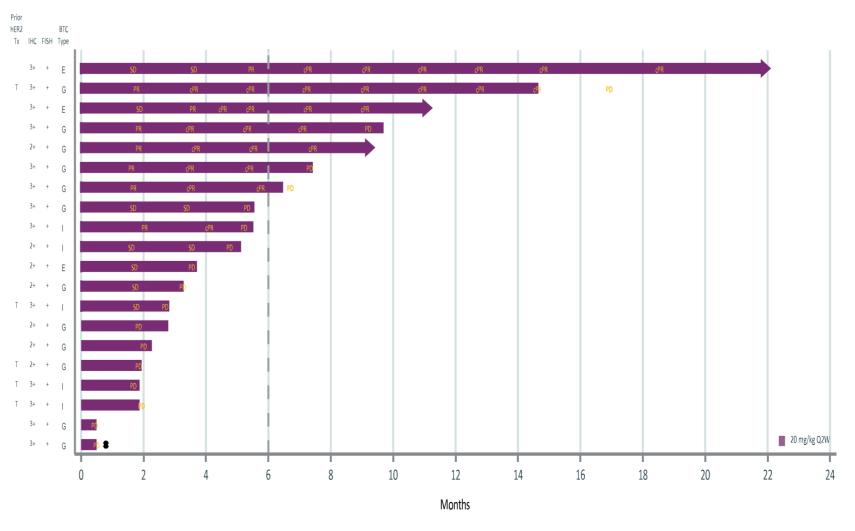
Figure 2: Anti-tumor Activity: Zanidatamab



E = Extrahepatic Cholangiocarcinoma, FISH=fluorescence in situ hybridization; I = Intrahepatic Cholangiocarcinoma, IHC=; immunohistochemistry; G = Gallbladder; T=trastuzumab; Tx=treatment.

Note: 1 patient in the response-evaluable set died prior to the post-baseline tumor measurement and is not included in the plot (this patient is included in Figure 3 and Table 3; this patient was counted as PD). One patient was not response evaluable because they withdrew from the study. Response-evaluable: all treated patients with measurable disease who had at least one evaluable, post-baseline disease assessment (per RECIST 1.1) or discontinued study treatment due to death or clinical progression.

#### **Figure 3: Duration of Treatment**



(c)PR=(confirmed) partial response; E = Extrahepatic Cholangiocarcinoma, FISH=fluorescence in situ hybridization; I = Intrahepatic Cholangiocarcinoma, IHC=; immunohistochemistry; G = Gallbladder; PR= partial response; PD=progressive disease; SD=stable disease; T=Trastuzumab; Tx=treatment.

\*, Death.

Table 3: Disease Response Endpoints <sup>a</sup> and DOR	(N = 20)
Confirmed objective response, n (%) (95% CI)	8 (40) (19.1, 63.9)
Partial response	8 (40)
Stable disease	5 (25)
Progressive disease	7 (35)
Disease control rate, n (%)	13 (65)

Duration of response, <sup>b</sup> months	(N=8)
Median (95% CI)	7.4 (3.2, NE)

DOR=duration of response; NE= not est

a, per Investigator Assessment using RECIST 1.1 in response-evaluable patients; b, in response-evaluable patients who had a complete or partial response followed by at least one more response assessment.

# **Conclusions**

- Zanidatamab was well tolerated and demonstrated promising anti-tumor activity in patients with HER2+ BTC that has progressed after prior therapies, including HER2-targeted agents
- All zanidatamab-related AEs were mild or moderate in severity (Grade 1 or 2)
- The confirmed objective response was 40% (8/20), disease control rate was 65% (13/20), and median duration of response was 7.4 months
- Based on these results, zanidatamab has the potential to address unmet need in patients with HER2+ BTC
- A registration-enabling global Phase 2 study (ZW25-203; HERIZON-BTC-01) in HER2-amplified BTC is now open for enrollment. For further information:
- Please visit www.ClinicalTrials.gov (NCT04466891)
- Details of the ZW25-203 study design are being presented at ASCO-GI 2021 (Pant S, et al., abstract #TPS352)

#### References

1. Valle JW, et al. Cancer Discov. 2017;7(9):943-962; 2. Lamarca A, et al. J Clin Oncol. 2019;37(suppl; abstr 4003); 3. Galdy S, et al. Cancer Metastasis Rev. 2017 Mar;36(1):141-157; 4. Eisenhauer EA, et al. Eur J Cancer. 2009;45(2):228-247.

#### Acknowledgments

ASCO® and the author of this poster.

We sincerely thank all patients and their families. Thanks to all the investigators, clinical trial researchers, personnel and staff who contributed to the trial in any way. Thanks also to Dr. Michael Press and Ms. Ivonne Villalobos at USC Medical Center Pathology Lab for support of HER2 testing.

(Data extracted on Nov 16, 2020 from an unlocked database and subject to change)

ZW25-101 study is sponsored by Zymeworks Inc. ZW25-203 study is sponsored by Zymeworks Inc. and BeiGene, Ltd.

Copies of this poster obtained through Quick Response (QR) Code are for personal use only and may not be reproduced without permission from

